

## My Canada Life at Work<sup>TM</sup> in your pocket

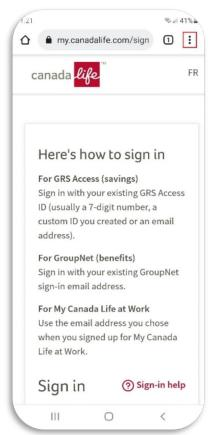
We're currently working on finalizing our My Canada Life at Work mobile app. But in the meantime, there's a way to create app-like access to My Canada Life at Work so you can access your plans information anytime, anywhere. Just follow the steps below.

## Get on-the-go access to My Canada Life at Work:

- 1. Open the Chrome App
- 2. Enter mycanadalifeatwork.com in the address bar and select Go
- 3. Select the Menu icon (three dots in the upper right-hand corner) to open a drop-down menu

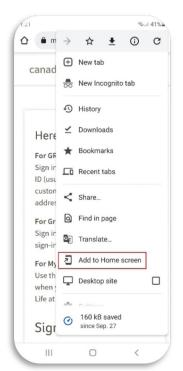


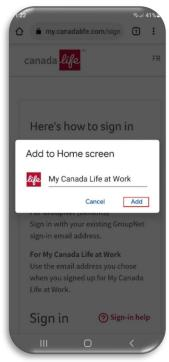






- 4. Select Add to Home screen
- 5. Select Add
- 6. Select Add
- 7. Access My Canada Life at Work easily and conveniently by selecting the My Canada Life at Work icon on your home screen









You've now created app-like access to your Plans! We'll let you know as soon as our app is available for download.